"More independence with your personal care"

ROPOX TOILET SUPPORT ARMS


GET SOMETHING TO LEAN ON

Toilet support arms are a great aid if you need to get on and off the toilet safely. Their ergonomic shapes provide a comfortable grip, and the cleaning-friendly surfaces optimize hygiene.

Because they are designed with two heights and an anti-slip surface, you have a firm grip from both standing and seated position. If you need a little extra support for getting up and sitting down, you can mount the standing/sitting attachments.

The support arms can be adjusted in height to suit the individual user's needs.

If you need extra room in the bathroom, the support arms can be folded up to vertical position.





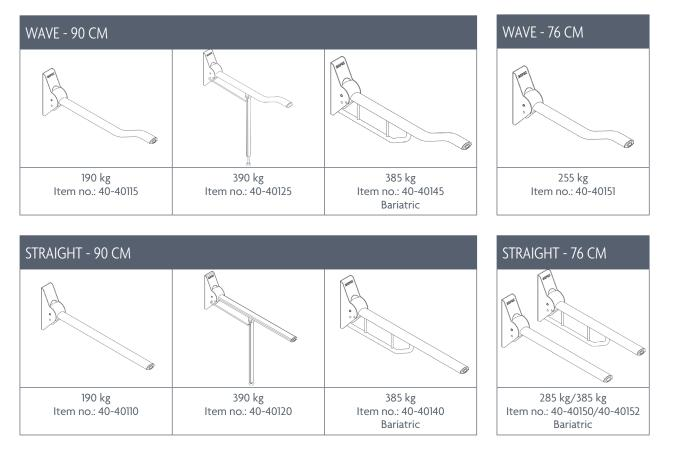


ROPOX TOILET SUPPORT ARMS

Height adjustment: 12 cm (with height adjustabel unit)

Max. user weight: Tested acc. to DS/ISO 17966:2016 (see max. user weight below)

VARIANT/MODEL

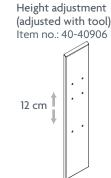


ACCESSORIES

Standing/Sitting attachment Toilet roll holder Item no.: 40-40925 Item no.: 40-40910

12 cm

Height adjustment (adjusted without tool) Item no.: 40-40907



NB! Find more information about measurements, technical data, installation interfaces and much more under the product and in the instruction manuals on our website.



The items are produced according to the following Standard: DS / ISO 17966:2016 ROPOX A/S · Ringstedgade 221 · 4700 Naestved, Denmark – Phone: +45 5575 0500 · info@ropox.com · www.ropox.com